

Nederlandse

onderneming

**VOICE** 

energie en

milieu b.

# Renewable Energy policy Netherlands



Ir. K.W. Kwant

Programme advisor

Novem

## Novem: Netherlands Agency for Energy and Environment

- 500 employees
- Management of programmes for governments
- International collaboration: IEA and EU





### Netherlands - Korea





- •1653 first sailor wrote a
- •book about Korea





Nederlandse

onderneming

1000

energie en

milieu b.v

#### Contents

- •European Policy
- •National Policy
- •Fiscal support
- •Green Energy Market
- •Future and Collaboration
- **Conclusion**





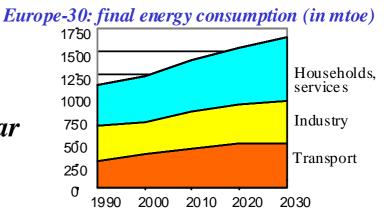
### European Energy Policy

### European Green Book: basic facts

#### Energy self sufficiency is impossible to achieve



An energy-intensive economy: consumption + 1 to 2%/year



Europe-30: energy production, reference scenario (in mtoe)



The EU's resources are limited

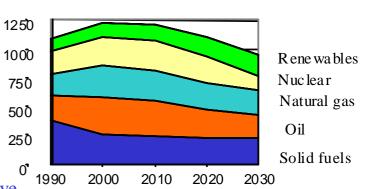
**Coal:** cost of production is 4 - 5 times the world price **Oil**: cost of production 2 - 7 times the world price, 8 years' reserve

**Natural gas:** 2% of the world 's reserves, 20 years' reserve

Uranium: 2% of the world 's reserves, 40 years' reserve

Renewables: potential abundance



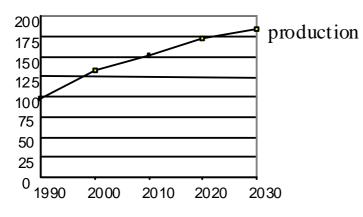


### The basic energy situation Less than perfect energy options



#### New and renewable energy sources: a political priority

Europe-30: renewables (reference scenario in mtoe)



- Renewables offer a potential to be exploited
- EU target: 12% of total energy consumption in 2010
- They have differing growth prospects
- Their takeoff assumes that financial or tax incentives will be provided

#### Impact on the European Union

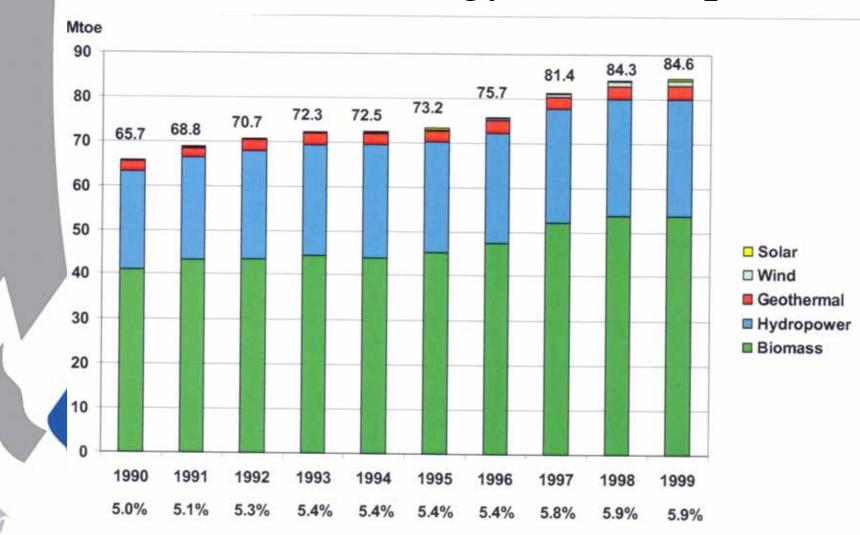
- •No energy option on its own can meet the Union's needs
- •The Union's room for manoeuvre as regards energy supply is restricted

### European Targets 2010

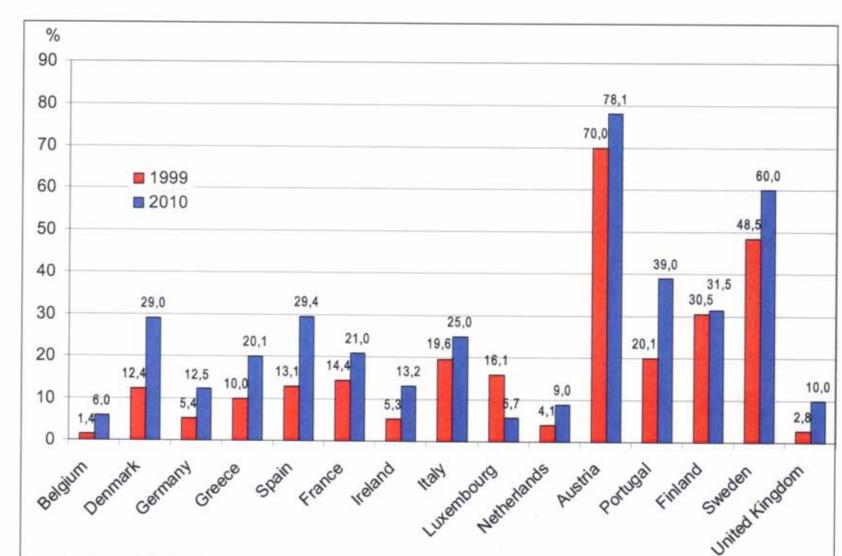
- Renewable Energy: 12 %
- Electricity: Each country an additional 5 to 15 %.
- Biofuels for transport:
  - **2005: 2 %**
  - **2010: 5.75 %**
  - Heat: no targets



### Renewable Energy Consumption

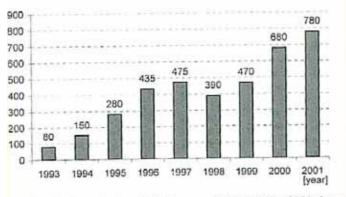


### Renewable Electricity Targets 2010





### Biofuel markt in Europe



3.1 Biodiesel production of the European Union (1993 - 2001; Intern

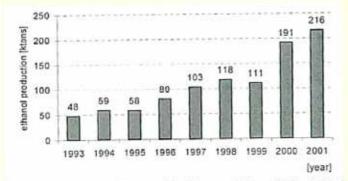
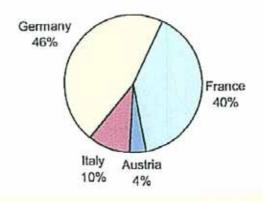
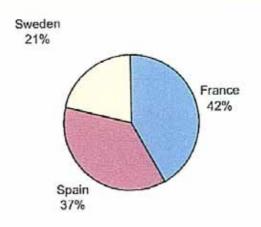


Figure 3.2 Ethanol production of the European Union (1993 – 2001; I Internet source 2)



biodiesel



Bio-ethanol



## Netherlands Climate and energy policies

- Climate
  - Kyoto: 6% CO2 reduction as compared to 1990
  - Reduction of acidification (NOx)
- Energy:
  - Energy efficiency improvement (30% in 2020)
  - Renewable energy: 5% in 2010 en 10% in 2020
  - Renewable electricity: 9% in 2010 (EU directive)



### Strategy in liberalized market

- Agreements with sectors
- Greening of fiscal system
- Consumer driven market
  - since 2001 using green certificates
- After 2003: Production Support
- Research and Development



### Fiscal support for renewable

- For Investment equals 30 % subsidy:
  - Green funds, Tax credits, Fast depreciation

- For Production of Electricity from Renewable sources:
  - increased energy tax: 6.02 €cts/kWhe
  - pay back to renewables: 2.0 €cts/kWhe
  - no tax on green electricity since 1-1-1999



### Fiscal Regime: Regulatory Energy Tax

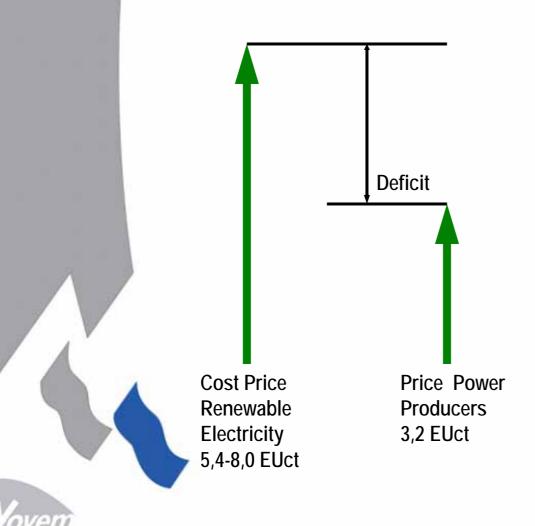
Year	1996	1997	1998	1999	2000	2001	2002			
ELECTRICITY consumption in Euro cents										
0 – 10.000 kWh	1.34	1.34	1.34	2.25	3.72	5.83	6.02			
10.000 – 50.000 kWh (*)	1.34	1.34	1.45	1.47	1.61	1.94	2.00			
50.000 – 10.000.000 kWh	_	_	_	0.22	0.22	0.59	0.60			
> 10.000.000 kWh	_	_	_	_	_	_				
NATURAL GAS consumption in Euro cents										
0 – 5.000 m <sup>3</sup>	1.45	2.90	4.32	7.25	9.45	12.03	12.10			
5.000 – 170.000 m³ (*)	1.45	2.90	4.32	4.74	5.19	5.62	5.65			
170.000 – 1.000.000 m³	-	_	_	0.32	0.70	1.04	1.02			
> 1.000.000 m <sup>3</sup>	_	_	_	_	_	_				

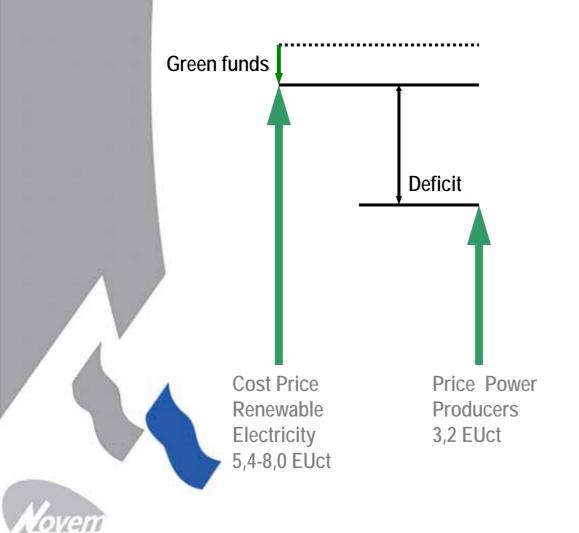
<sup>(\*)</sup> Producer of green energy gets this amount of money in addition (art 360) till 2003

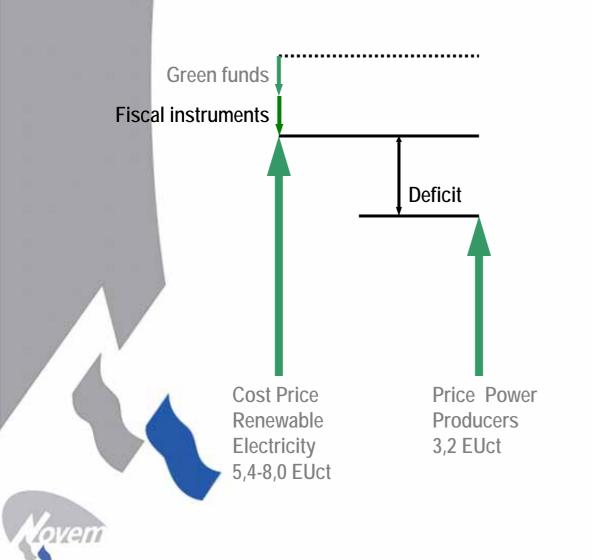


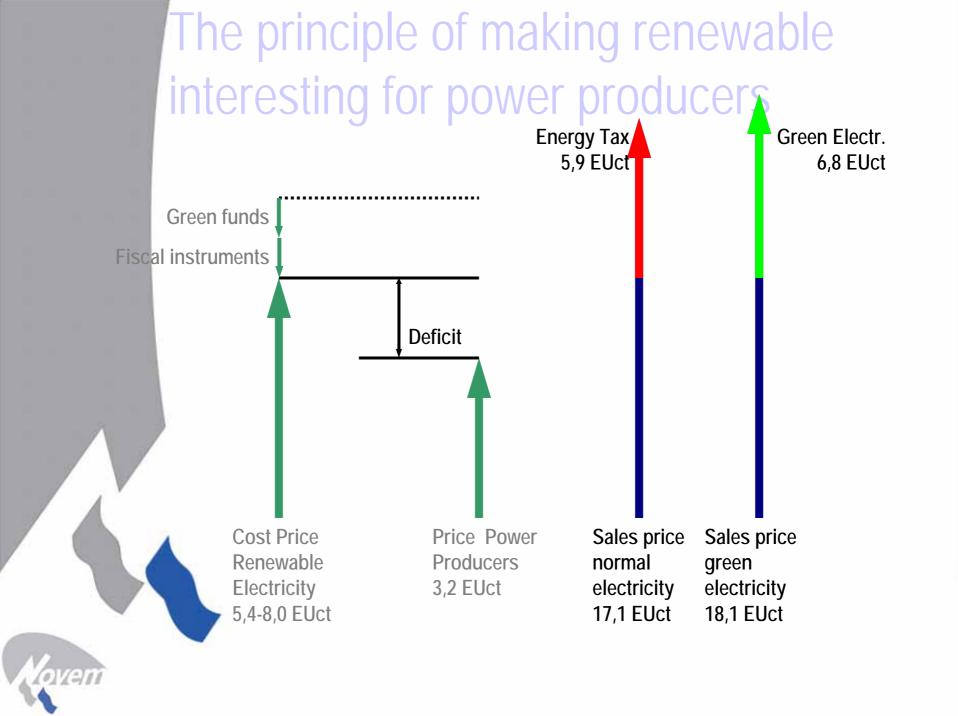
Consumers of Green Energy pay this tax (art 36i) partly

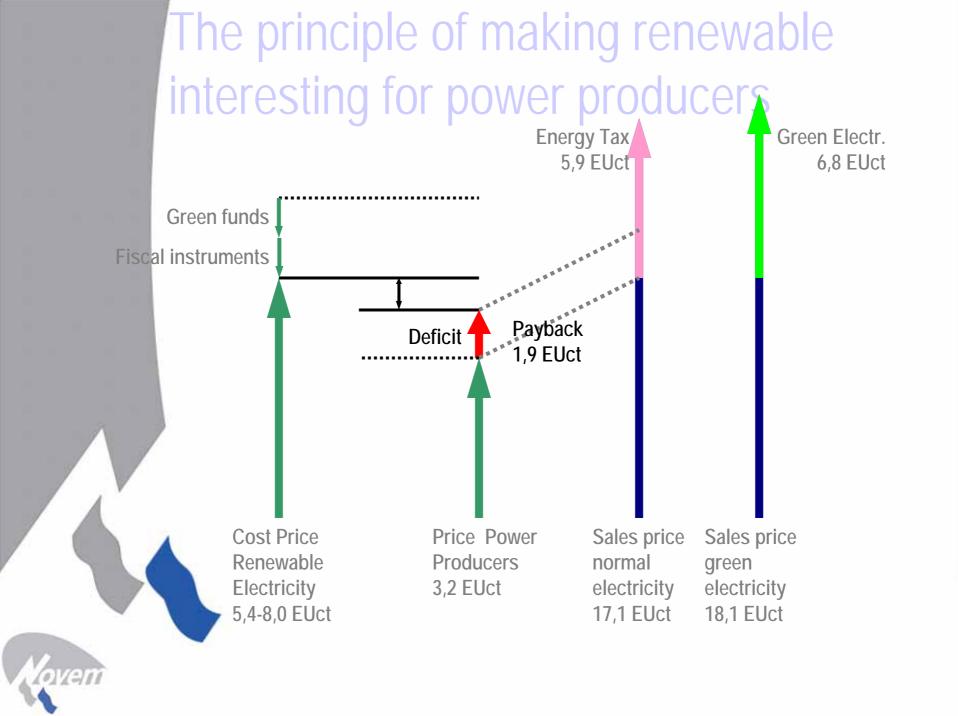


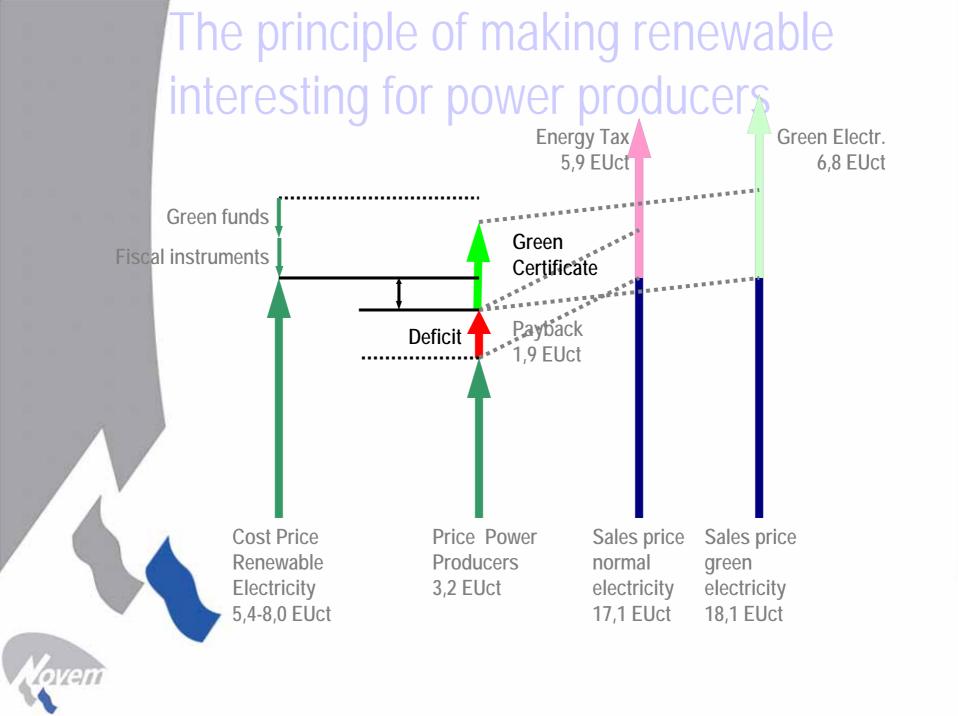












The principle of making renewable interesting for power producers **Energy Tax** reen Electr. **Profit** 5,9 EUct 6,8 EUct Green funds **Profit** Green Fiscal instruments Certificate 1,9 EUct **Cost Price** Price Power Sales price Sales price Renewable **Producers** normal green **Electricity** 3,2 EUct electricity electricity 5,4-8,0 EUct 17,1 EUct 18,1 EUct



Nederlandse

onderneming

voor

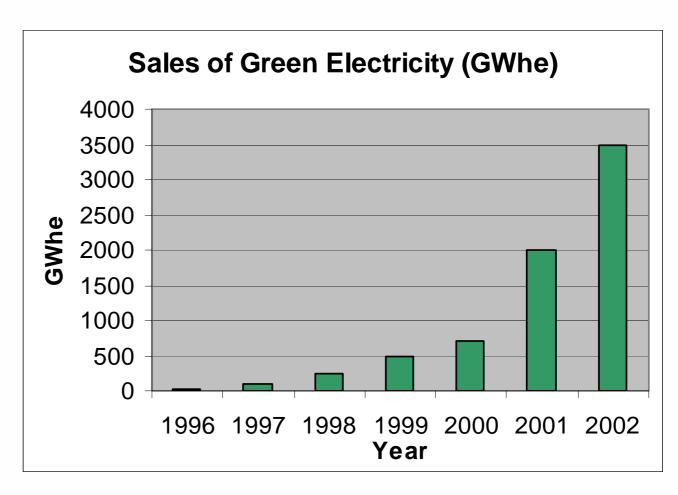
energie en

milieu b.

### Marketing of green energy



### Green electricity for consumers





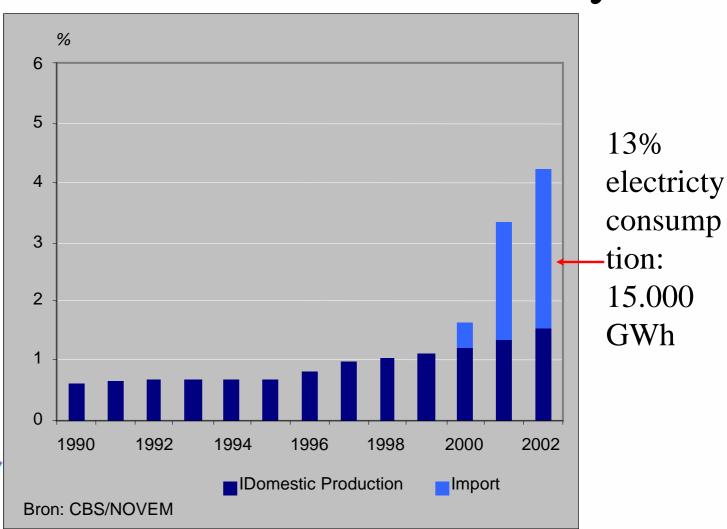
### Green electricity Market

- Sharp increase in demand
- Production behind demand
- Since 1 januari 2002: import from other countries
- How to produce more in the Netherlands?

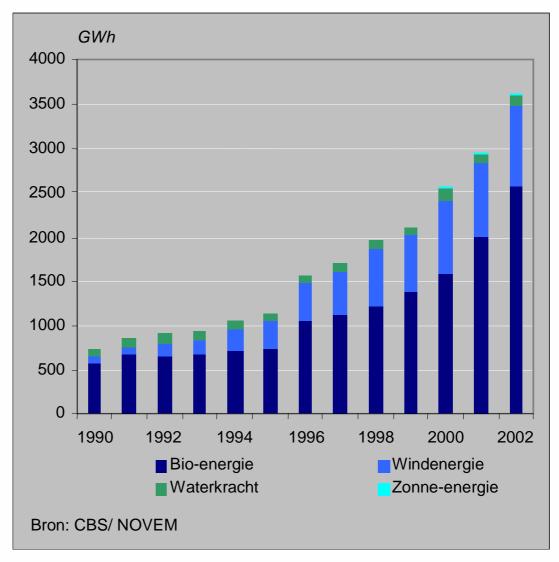


### Sales of Green Electricity

% of total energy consumption



#### **Domestic Production**



### From Fiscal Support to Production support

- Before 1/1/2003
  - Tax: 6 €cts/Kwhe
  - Nihil tariff for green electricity
  - Production support 2€cts/kWhe
- After 1/1/2003
  - green electricity:2.8 cts/kWhe

- After 1/7/2003: MEP national production of electricity
- guarantee for 10 yrs
  - wind, bio, solar: 6.8€cts/kwh
  - cofiring: 4.8 €cts
  - Waste incineration:2.8, if efficiency > 27%.



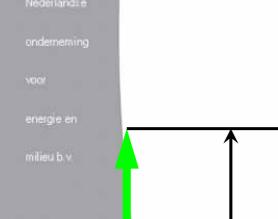
# Fixed Feed in MEP support €ct/kWhe

Change after	jul03	Jan04	Jul04	Jan05
Ecotax reduction green electricity	2.9	2.9	1.5	0
Biomass > 50MW (3yr)	4.8	4.0	5.5	7.0
Mixed waste/biomass	2.9	2.9	2.9	2.9
Biomass <50 MW	6.8	6.7	8.2	9.7
Wind at sea/solar	6.8	6.7	8.2	9.7
Wind at land	4.9	4.9	6.4	7.8



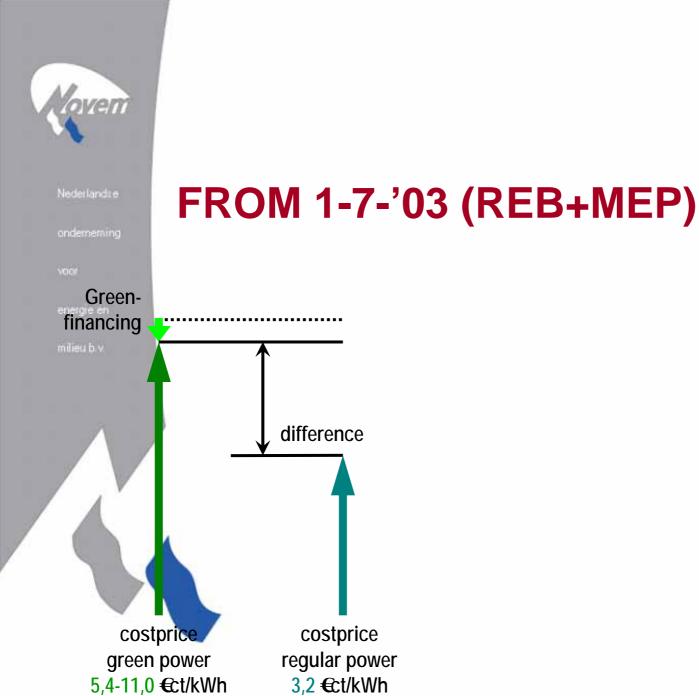


#### From 1-7-'03 (REB+MEP)



costprice green power 5,4-11,0 €ct/kWh Cost price regular power 3,2 €ct/kWh

difference



#### **After 1-7-'03 (REB+MEP) Green Power Profit** 2,9 €ct/kWh EcoTax = REB 6.4 €ct/kWb EcoTax = REB3,5 €ct/kWh Green certificate **MEP Profit** Cost price Sales price Sales price Cost price regular power regular power regular power green power 5,4-11,0 €ct/kWh 3,2 €ct/kWh 17,1 €ct/kWh 17,1 €ct/kWh



Nederlandse

onderneming

1000

energie en

milieu b.v

### More Information MEP, sales green certificates

Greencertificates, by Tennet:

www.certiq.nl

MEP subsidy: www.enerq.nl

#### Lessons Learned

- Green Certificate as tradable unit
- Green Electricity Market creates public involvement for Sustainability
- Harmonised EU market required for demand support
- Obligation for producers could be the most efficient mean to achieve targets



### **Future Cooperation**

- Implementation:
  - Certificates, Support systems
- Research Programmes
  - Energy Transition: H2, Biomass, fuels
  - Sustainable buildings, transport, production





Nederlandse

onderneming

VOOL

energie en

milieu b.

